

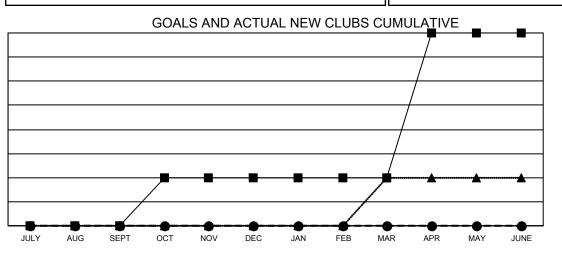
GAT MONTHLY MEMBERSHIP PROGRESS REPORT

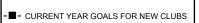
Multiple District 410

LOCATION: REP OF SOUTH AFRICA

Results as of: 9/30/2020

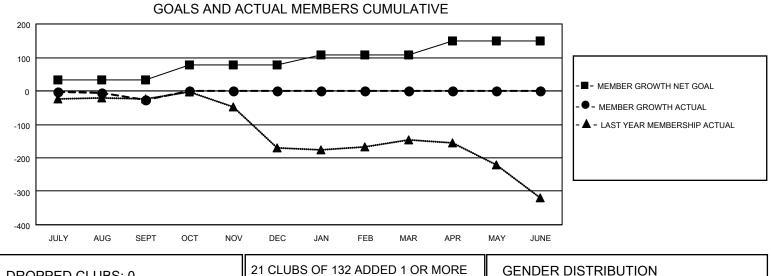
Clubs				Members				
RESULTS FOR 2020-2021				RESULTS FOR 2020-2021				
QUARTER	NEW CLUB GOAL	NEW CLUBS	DROPPED CLUBS	QUARTER ME	EMBER GROWTH NET GOAL	MEMBER GROWTH ACTUAL	DROPPED MEMBERS ACTUAL (including transfers)	
JULY/AUG/SEPT	0	0	0	JULY/AUG/SEPT	34	56	65	
OCT/NOV/DEC	1	0	0	OCT/NOV/DEC	43	0	0	
JAN/FEB/MAR	0	0	0	JAN/FEB/MAR	31	0	0	
APR/MAY/JUNE	3	0	0	APR/MAY/JUNE	42	0	0	





- CURRENT YEAR ACTUAL NEW CLUBS

- LAST YEAR ACTUAL NEW CLUBS



DROPPED CLUBS: 0		21 CLUBS OF 132 ADDED 1 OR MORE	GENDER DISTRIBUTION		
		NEW MEMBERS	MALE 1,174 (58.26		
			FEMALE	841 (41.74%)	
DROPPED MEMBERS					
DECEASED	5	CLICK HERE FOR CUMULATIVE	TOTAL FAMILY UNIT MEMBERS FAMILY MEMBERS PAYING HALF DUES		549
CLUB CANCELLED	10	MEMBERSHIP DATA			
OTHER	50				284
TOTAL	65		2020		
			N		4 5 4

© Copyright 2020, Lions Clubs International, All Rights Reserved.